

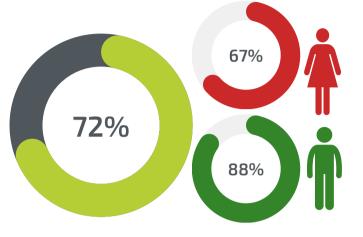
# **XMAS 2023**

**CONSUMER REPORT** 

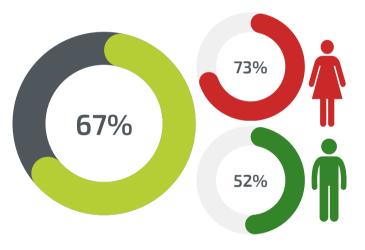
Find out how customers plan on celebrating Xmas this year, including where they go, what they order and how much they spend.



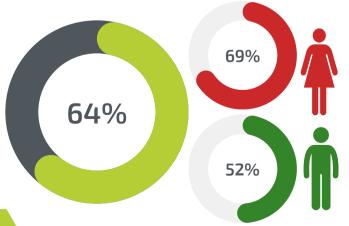
## Who is celebrating Xmas by going out?



Will celebrate Xmas in a hospitality setting with colleagues

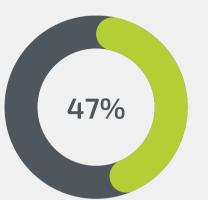


Will celebrate Xmas in a hospitality setting with friends



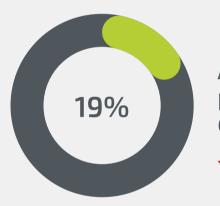
Will celebrate Xmas in a hospitality setting with family

#### More lucrative office parties than last year



Of customers know they are having an office Xmas party. That's 3% higher than same time last year.

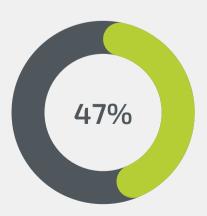




Are not having an office party this year, which is a decrease from last year.

- 1% vs 2022

#### And who will return in winter?



Would likely or very likely return to their Xmas venue in Jan / Feb if they had a great time

- 3% vs 2022

#### Consumer top factors for choosing a Xmas venue



1. Total cost



4. Location





5. Entertainment factor



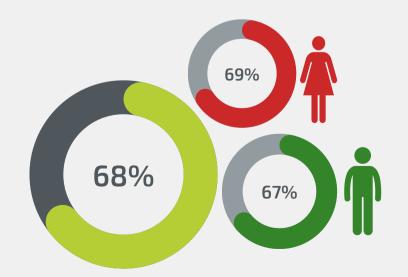
3. Perceived value **vs 2022** 



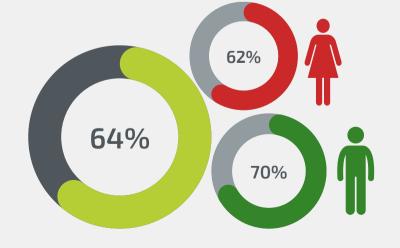


6. New and exciting place

#### How do consumers find venues?



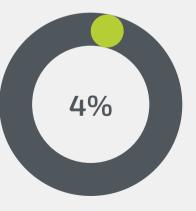
Would choose a venue because of a recommendation



Would use Google or other search



Would trust a tried and tested venue

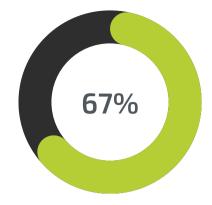


Other suggestions include email/SquareMeal/Hot Dinners and TripAdvisor

# Budgets: meal, excluding drinks

£21-£30

Is the average budget per person for a Xmas meal



Of customers have a Xmas meal budget ranging from £21 to £40

Average budget by age group:



18-25

36-45

26-35

£21-£30

£21-£30

46-55

£21-£30

56-65

£21-£30

66+

below £20



# Budget distribution:



### Pre-order preferences



27% don't want to pre-order at all # 31% 18%

25% want to pre-order food & drinks 4 21% 1 36%

46% want to pre-order food † 45% † 46%

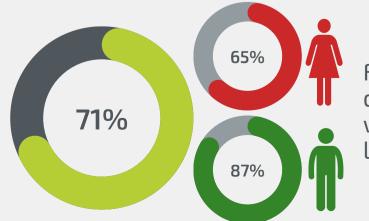
1% want to pre-order drinks 2% 0%

**68%** consumers prefer set menus, **32%** would rather order off the menu for Xmas

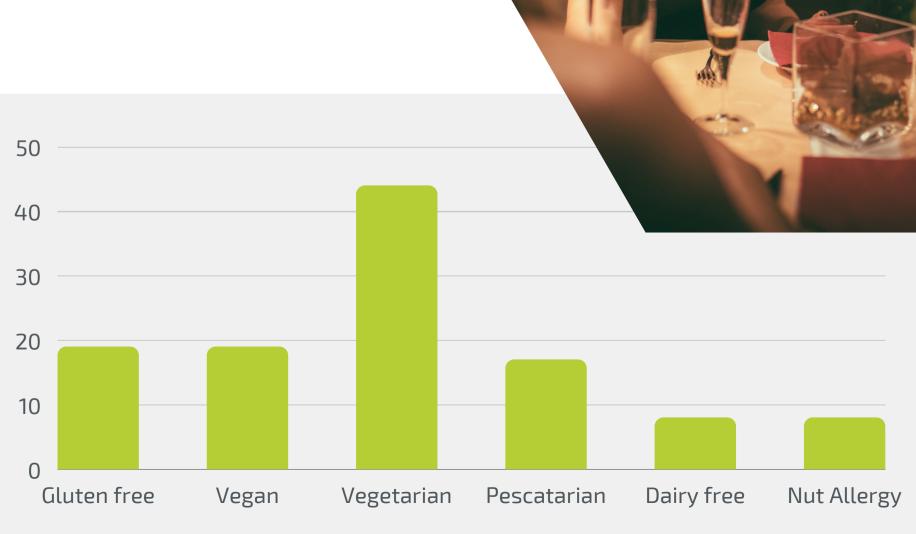
The only demographic where this sentiment is reversed is the 56-65 age group

## **Dietary Restrictions**

Of consumers reported dietary restrictions



Feel that their dietary restrictions were well-catered to last year



#### Key takeaways



Consumers might have to dig deeper in their pockets this year due to cost-of-living, but nevertheless, they are determined to celebrate Xmas out in hospitality. We are seeing an increase in office-sponsored parties, which improves affordability for the customer.

It's interesting to see that men are more likely to celebrate with colleagues, whereas women most likely go out in their friendship groups. This should give a steer to what kind of packages to target for different demographics.

Given how heavily 'recommended' and 'tried and tested' venues come into play for customers choosing Xmas venues - a good Net Promoter Score should be a primary focus (if it isn't already).

Worth paying attention also to customers' pre-order preferences - they may not have the desire to pre-order drinks, but if you give them a reason (a deal), they just might, due to the cost-sensitive nature of budgets this year.

It may also be useful to slide your eyes over the most common dietary requirements, to see how your menu measures up. Although veganism might be trendy, it's vegetarians who actually make up the majority. Don't make the mistake of lumping vegans and vegetarians together in the menu - I've got on good authority that vegetarians do not like vegan cheese!

Steven Pike | MD HGEM



